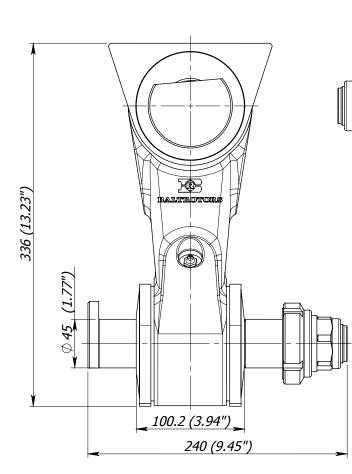
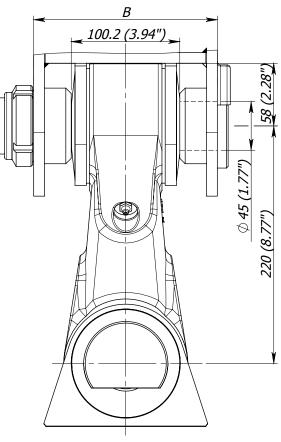
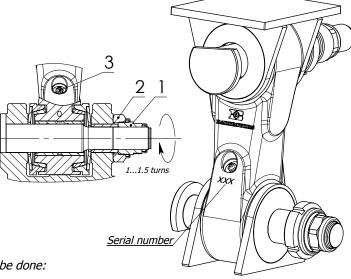
## Dual swing damper BR 32 KS





Link	Crane nose outer width B (mm)	Weight (kg)
BR 32 KS/190	190 (7.48'')	25.65 (56.55 lb)
BR 32 KS/180	180 (7.09'')	25.53 (56.28 lb)
BR 32 KS/170	170 (6.69'')	25.40 (55.98 lb)
BR 32 KS/160	160 (6.29'')	25.28 (55.73 lb)
BR 32 KS/150	150 (5.90")	25.15 (55.45 lb)

It is possible to change size B by client's reguest



Instruction manual

To adjust the brake of the link, following actions have to be done: • release the lock nut (pos.2) • twist the adjusting nut (pos.1) until the disc spring starts to clamp • tighten the adjusting nut (pos.1) at 1...1.5 turns, that will provide braking moment of 200...250 Nm (148...185 lb ft) • tighten the lock nut (pos.2) with tightening torque 100 Nm (74 lb ft). Greasing of lower slide bearing and brake cones is already done through lubricating nipple (pos.3). Fill grease Starplex EP 2 until it will appear to the external surfaces. Greasing must be repeated after every 8 working hours of the link. NOTICE! The link is delivered ungreased. It should be well greased before taking into exploitation.



Instituta Street - 1, Salaspils. Riga region, LATVIA LV-2169 Phone: +(371) 67 981074, Fax: +(371) 67 981075 E-mail: baltrotors@baltrotors.lv

2013.02.22.